

Solar Report

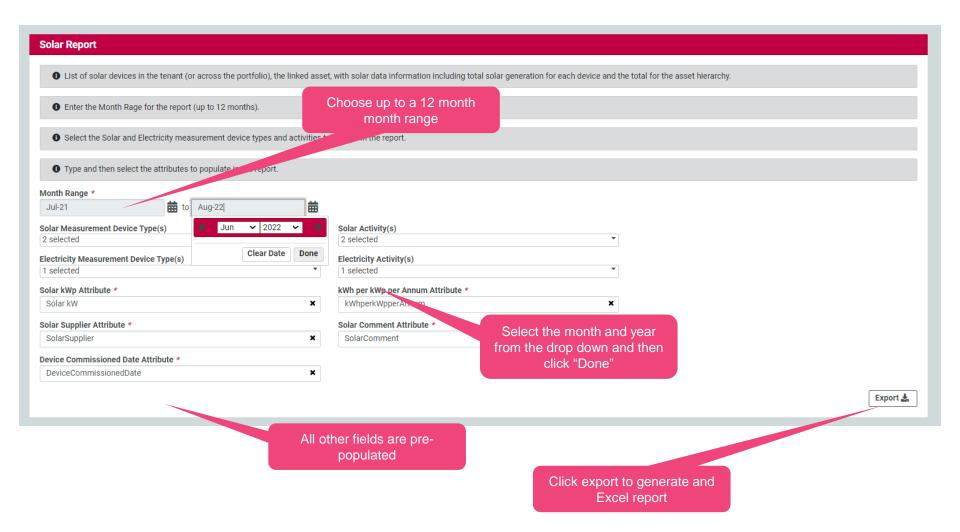
	Duplicates	Actuals Vs Estimates (with Org	Asset Attributes Register	
GHG Inventory Report	Duplicates	Hierarchy)	Asset Attributes Register	Water and Energy Performance
Actuals Vs Estimates	Find Data Gaps	To run the Solar Report, select 'All	Measurement Device Register	Report
Activity Indicator Report	Devices with Estimates Only	Reports' from the Reports menu	Measurement Device Attributes Register	Monthly Water and Energy Performance Report
Measurement Device Register	Asset Zero Data Report	ganisation Hierarchy Monthly Usage by Pedigree	Organisation Register	Public Environment Report
Organisation and Asset Total Usage/Cost	Analysis	Asset Hierarchy Monthly Usage	Organisation Attributes Register	Waste Report
Interactive Inventory Report	Apportion: age	Combined View	Relationship Register	IP Admin Reports
Portfolio Reports	a Variance Report	Monthly Asset Direct Data Report	Relationship Attributes Register	
IP Admin Reports	Direct Data Entry via Email (DDE Log	Supplier Device Asset by Month Report	Relationship Person Register	Portfolio Reports
All Reports	Interactive Inventory Report		Asset / Relationship Attributes	
Admin	, , , , , ,	Usage - Totals		
Admin	Usage - NGER	GHG Inventory Report	For Upload	
	NGER Activity Data Report	Multi-comparison	Attributes Extract	
	NGER Hierarchy Report	Profile Chart	Person Type Extract	
		Activity Indicator Report	Dashboard	
Usage/Cost Interactive Inventory Report Portfolio Reports IP Admin Reports		Monthly Quantity Cost CO2e	Configure Dashboard	
		Solar Report	Report Content	
			Find Report Content	
			Add FRD Report Content	
https://dse.edensuite.com.au/CarbonInsight/rest/cor	ntroller/reports/solarReport	Then, select the Solar		

Report from the "Usage - Totals" group





Solar Report – month range selection







Solar Report – Hierarchy worksheet

The report produces two worksheets:

- ➤ The first worksheet provides the totals for any Asset Hierarchy/site/group of assets with Solar data for the month range
- ➤ The second worksheet provides a breakdown of solar data at the measurement device/asset level as well as the attributes for the measurement device that might provide some context such as kWp (the size of the solar system in kW)

The main inputs used for the report are shown at the top

report are	e shown at the top							
A	С	D	Е	If the report is	s run for a	Н	1	
Solar Report (J Jun	-20) - Hierarchy - Date re	port run: 17/1	12/2020	tenant group/po				
Solar Activiti Jar Powe	r							
Electricity avities=Electri	city			the tenancy nam	ie is inicuded	The mont	h range the repo	rt
Tenant Root Asset Name	Solar Device(s)	Month Fre N	/onth ▼	.ાતા Solar Generation kvvn (Hierarch	y) Electricity Device(s) Grid	1 Flectr		
au.g.v.vic. Parent Asset 1	Solar device 1	01-Jul-10	ວປ-Jun-20	44,914.00	Electricity device 1 2		s run for	
au.gov.vic. Parent Asset 2	Solar device 4	J-Jul-19	30-Jun-20	26,420.00	Flectri Lovice 4	43,775.25	60.35	
au.gov.vic. Parent Asset 3	Solar device , solar 6	01-Jul-19	30-Jun-20	3,963.00	Electricity device 5, E	19,868.14	19.95	
au.gov.vic. Parent Asset 4	Colar device 7	01-Jul-19	30-Jun-20	12,210.00	Electricity device 7	32,011.41	41.27	
au.gov.vic. Parent Asset 5	Solar device 8	01-Jul-19	30-Jun-20	6,605.00	Electricity device 8	23,941.82	27.59	
au.gov.vic.Parent Asset 6	Solar device 9	01-Jul-19	30-Jun-20	13,210.00	Electricity device 9	53,387.73	24.74	
au.gov.vic. Parent Asset 7	Solar device 10	01-Jul-19	30-Jun-20	13,210.00	Electricity device 10	33,569.11	39.35	
au.gov.vic. Parent Asset 8	Solar device 11	01-Jul-19	30-Jun-20	10,568.00	Electricity device 11	30,393.58	34.77	
au.gov.vic. Parent Asset 9	Solar device 12	01-Jul-19	30-Jun-20	3,963.00	Electricity device 12	18,019.27	21.99	
au.gov.vic. Parent Asset 10	Solar device 13	01-Jul-19	30-Jun-20	13,210.00	Electricity device 13	28,801.71	45.87	
au.gov.vic. Parent Asset 11	Solar device 14	01-Jul-19	30-Jun-20	39,630.00	Electricity device 14	42,320.42	93.64	
au.gov.vic. Parent Asset 12	Solar device 15	01-Jul-19	30-Jun-20	26,420.00	Electricity device 15	59,290.20	44.56	
au.gov.vic Parent Asset 13	Solar device 16	01-Jul-19	30-Jun-20	3,963.00	Electricity device 16	25,798.07	15.36	
au.gov.vic. Parent Asset 14	Solar device 17	01-Jul-19	30-Jun-20	26,420.00	Electricity device 17	87,085.01	30.34	
au.gov.vic Parent Asset 15	Solar device 18	01-Jul-19	30-Jun-20	52,840.00	Electricity device 18	255,373.96	20.69	
au.gov.vic Parent Asset 16	Solar device 19	01-Jul-19	30-Jun-20	13,210.00	Electricity device 19	23,875.57	55.33	
au.gov.vic Parent Asset 17	Solar device 20	01-Jul-19	30-Jun-20	9,247.00	Electricity device 20	22,923.24	40.34	
au.gov.vic Parent Asset 18	Solar device 21	01-Jul-19	30-Jun-20	10,568.00	Electricity device 21	40,721.45	25.95	
au.gov.vic Parent Asset 19	Solar device 22	01-Jul-19	30-Jun-20	26,420.00	Electricity device 22	88,021.46	30.02	
au.gov.vic. Parent Asset 20	Solar device 23	01-Jul-19	30-Jun-20	19,815.00	Electricity device 23	53,577.72	36.98	
au.gov.vic. Parent Asset 21	Solar device 24	01-Jul-19	30-Jun-20	10,568.00	Electricity device 24	15,710.93	67.27	
				,	•	,		



Solar Report – Hierarchy worksheet

The Root or "Parent" asset node of the asset hierarchy

All the Solar Devices in the Asset Hierarchy

All the Total Solar kWh of all devices in the Asset Hierarchy

The total Electricity kWh of all devices in the Asset Hierarchy

All the Electricity
Devices in the Asset
Hierarchy

					▼	
Tenant Na Root Asset Name	Solar Device(s)	Month Fre Month To D	ate Total Solar Generation kWh (Hierarchy) Electricity Device(s)	Grid Electricity Use kWh	Solar as %
au.gov.vic. Parent Asset 1	Solar device 1	01-Jul-19 30-Jul	-20 44,914.00	Electricity device 1, 2	2, 102,963.91	
au.gov.vic. Parent Asset 2	Solar device 4	01-Jul-19 30-Jul	-20 26,420.00	Electricity device 4	43,775.25	
au.gov.vic. Parent Asset 3	Solar device 5, solar 6	01-Jul-19 30-Jul	-20 3,963.00	Electricity device 5, E	19,868.14	
au.gov.vic. Parent Asset 4	Solar device 7	01-Jul-19 30-Jul	-20 13,210.00	Electricity device 7	32,011.41	
au.gov.vic. Parent Asset 5	Solar device 8	01-Jul-19 30-Jul	-20 6,605.00	Electricity device 8	23,941.82	
au.gov.vic. Parent Asset 6	Solar device 9	01-Jul-19 30-Jul	-20 13,210.00	Electricity device 9	53,387.73	
au.gov.vic. Parent Asset 7	Solar device 10	01-Jul-19 30-Jul	-20 13,210.00	Electricity device 10	33,569.11	
au.gov.vic. Parent Asset 8	Solar device 11	01-Jul-19 30-Jul	-20 10,568.00	Electricity device 11	30,393.58	
au.gov.vic. Parent Asset 9	Solar device 12	01-Jul-19 30-Jul	-20 3,963.00	Electricity device 12	18,019.27	
au.gov.vic. Parent Asset 10	Solar device 13	01-Jul-19 30-Jul	-20 13,210.00	Electricity device 13	28,801.71	
au.gov.vic. Parent Asset 11	Solar device 14	01-Jul-19 30-Jul	-20 39,630.00	Electricity device 14	42,320.42	
au.gov.vic. Parent Asset 12	Solar device 15	01-Jul-19 30-Jul	-20 26,420.00	Electricity device 15	59,290.20	
au.gov.vic. Parent Asset 13	Solar device 16	01-Jul-19 30-Jul	-20 3,963.00	Electricity device 16	25,798.07	
au.gov.vic. Parent Asset 14	Solar device 17	01-Jul-19 30-Jul	-20 26,420.00	Electricity device 17	87,085.01	
au.gov.vic. Parent Asset 15	Solar device 18	01-Jul-19 30-Jul	-20 52,840.00	Electricity device 18	255,373.96	
au.gov.vic. Parent Asset 16	Solar device 19	01-Jul-19 30-Jul	-20 13,210.00	Electricity device 19	23,875.57	
au.gov.vic. Parent Asset 17	Solar device 20	01-Jul-19 30-Jul	9,247.00	Electricity device 20	22,923.24	
au.gov.vic. Parent Asset 18	Solar device 21	01-Jul-19 30-Jul	-20 10,568.00	Electricity device 21	40,721.45	
au.gov.vic. Parent Asset 19	Solar device 22	01-Jul-19 30-Jul	-20 26,420.00	Electricity device 22	88,021.46	
au.gov.vic. Parent Asset 20	Solar device 23	01-Jul-19 30-Jul	-20 19,815.00	Electricity device 23	53,577.72	
au.gov.vic. Parent Asset 21	Solar device 24	01-Jul-19 30-Jul	-20 10,568.00	Electricity device 24	15,710.93	





Solar Report – Hierarchy worksheet

The Solar kWh multiplied by the emission factor of the local electricity grid (Scope 2 only)

= Solar kWh / Electricity kWh

Month Fro	Month To Date	Total Solar Generation kWh (Hierarchy)	Electricity Device(s)	Grid Electricity Use kWh	Solar as % of Total	Emissions Reduced tonnes CO2e
01-Jul-19	30-Jun-20	44,914.00	Electricity device 1, 2	102,963.91	43.62	45.81
01-Jul-19	30-Jun-20	26,420.00	Electricity device 4	43,775.25	60.35	26.95
01-Jul-19	30-Jun-20	3,963.00	Electricity device 5, E	19,868.14	19.95	4.04
01-Jul-19	30-Jun-20	13,210.00	Electricity device 7	32,011.41	41.27	13.47
01-Jul-19	30-Jun-20	6,605.00	Electricity device 8	23,941.82	27.59	6.74
01-Jul-19	30-Jun-20	13,210.00	Electricity device 9	53,387.73	24.74	13.47
01-Jul-19	30-Jun-20	13,210.00	Electricity device 10	33,569.11	39.35	13.47
01-Jul-19	30-Jun-20	10,568.00	Electricity device 11	30,393.58	34.77	10.78
01-Jul-19	30-Jun-20	3,963.00	Electricity device 12	18,019.27	21.99	4.04
01-Jul-19	30-Jun-20	13,210.00	Electricity device 13	28,801.71	45.87	13.47
01-Jul-19	30-Jun-20	39,630.00	Electricity device 14	42,320.42	93.64	40.42
01-Jul-19	30-Jun-20	26,420.00	Electricity device 15	59,290.20	44.56	26.95
01-Jul-19	30-Jun-20	3,963.00	Electricity device 16	25,798.07	15.36	4.04
01-Jul-19	30-Jun-20	26,420.00	Electricity device 17	87,085.01	30.34	26.95
01-Jul-19	30-Jun-20	52,840.00	Electricity device 18	255,373.96	20.69	53.90
01-Jul-19	30-Jun-20	13,210.00	Electricity device 19	23,875.57	55.33	13.47
01-Jul-19	30-Jun-20	9,247.00	Electricity device 20	22,923.24	40.34	9.43
01lul-19	30-Jun-20	10 568 00	Electricity device 21	40 721 45	25 95	10.78



MI.

Solar Report – Device worksheet

This worksheet provides a breakdown of solar data at the device/asset level as well as the attributes for the device that might provide some context

The main inputs used for the report are shown at the top

If the report is run for a tenant group/portfolio then the tenancy name is inlcuded

The month range the report is rune for

4	A B	С	D		F	G	Н	1	J	К	L	
1	Solar Report (Jul-19	to Jun-20) - Device - Dat	e report	12/2020								
2	Solar Activities=Sola	r Power										
3	Tenant Na Asset Nan	e Measurement P	e Device S	Root Asset Name	Month Fre	Month To	Total Sola	Num	wonths of	Day of First Data Record	Date of Last Upload	So
4	au.gov.vic Actual Ass	et 1 Solar Do	ACTIVE	Parent Asset 1	01-Jul-19	#########	18,494.00	12	0.39	27-Jul-17	13-Jul-20	
5	au.gov.vic Actual Asse	et 2 Star Device 2	ACTIVE	Parent Asset 1	01-Jul-19	##########	26,420	12	0.39	26-Jul-17	13-Jul-20	
6	au.gov.vic. Actual Ass	Solar Device 3	ACTIVE	Parent Asset 1	01-Jul-19	#######################################	2,420.00	12	0.39	26-Jul-17	13-Jul-20	
7	au.gov.vic. Actual Asse	et 4 Solar Device 4	ACTIVE	Parent Asset 2	01-Jul-19	#######################################	3,963.00	12	0.39	10-Feb-16	13-Jul-20	
8	au.gov.vic Actual Ass	et 5 Solar Device 5	ACTIVE	Parent Asset 3	01-Jul-19	***************************************	13,210.00	12	0.39	08-Nov-18	13-Jul-20	
9	au.gov.vic Actual Ass	et 6 Solar Device 6	ACTIVE	Parent Asset 3	01-Jul-19	##########	6,605.00	12	0.39	25-Jan-15	13-Jul-20	
10	au.gov.vic Actual Asse	et 7 Solar Device 7	ACTIVE	Parent Asset 4	01-Jul-19	#######################################	13,210.00	12	0.39	01-Feb-16	13-Jul-20	
11	au.gov.vic. Actual Asse	et 8 Solar Device 8	ACTIVE	Parent Asset 5	01-Jul-19	#######################################	13,210.00	12	0.39	21-Nov-18	13-Jul-20	
12	au.gov.vic Actual Ass	et 9 Solar Device 9	ACTIVE	Parent Asset 6	01-Jul-19	#########	10,568.00	12	0.39	28-Nov-18	13-Jul-20	
13	au.gov.vic. Actual Asse	et 10 Solar Device 10	ACTIVE	Parent Asset 7	01-Jul-19	#######################################	3,963.00	12	0.39	28-Jan-16	13-Jul-20	
14	au.gov.vic. Actual Asse	et 11 Solar Device 11	ACTIVE	Parent Asset 8	01-Jul-19	#######################################	13,210.00	12	0.39	09-Feb-15	13-Jul-20	
15	au.gov.vic. Actual Asse	et 12 Solar Device 12	ACTIVE	Parent Asset 9	01-Jul-19	#######################################	39,630.00	12	0.39	26-Jul-17	13-Jul-20	
16	au.gov.vic. Actual Asse	et 13 Solar Device 13	ACTIVE	Parent Asset 10	01-Jul-19	#########	26,420.00	12	0.39	15-Feb-16	13-Jul-20	
17	au.gov.vic. Actual Asse	et 14 Solar Device 14	ACTIVE	Parent Asset 11	01-Jul-19	#######################################	3,963.00	12	0.39	28-Jan-16	15-Dec-20	
18	au.gov.vic. Actual Asse	et 15 Solar Device 15	ACTIVE	Parent Asset 12	01-Jul-19	#######################################	26,420.00	12	0.39	26-Jul-17	13-Jul-20	
19	au.gov.vic. Actual Asse	et 16 Solar Device 16	ACTIVE	Parent Asset 13	01-Jul-19	#######################################	52,840.00	12	0.39	26-Jul-17	13-Jul-20	
20	au.gov.vic. Actual Asse	et 17 Solar Device 17	ACTIVE	Parent Asset 14	01-Jul-19	#######################################	13,210.00	12	0.39	22-Feb-16	13-Jul-20	
21	au.gov.vic. Actual Asse	et 18 Solar Device 18	ACTIVE	Parent Asset 15	01-Jul-19	#######################################	9,247.00	12	0.39	03-Mar-16	13-Jul-20	
22	au.gov.vic.Actual Asse	et 19 Solar Device 19	ACTIVE	Parent Asset 16	01-Jul-19	#######################################	10,568.00	12	0.39	28-Nov-18	13-Jul-20	
23	au.gov.vic.Actual Asse	et 20 Solar Device 20	ACTIVE	Parent Asset 17	01-Jul-19	#######################################	26,420.00	12	0.39	15-Feb-16	13-Jul-20	
24	au.gov.vic.Actual Asse	et 21 Solar Device 21	ACTIVE	Parent Asset 18	01-Jul-19	#######################################	19,815.00	12	0.39	02-Feb-16	13-Jul-20	
25	au.gov.vic.Actual Asse	et 22 Solar Device 22	ACTIVE	Parent Asset 19	01-Jul-19	##########	10,568.00	12	0.39	23-Oct-18	13-Jul-20	
26	au.gov.vic.Actual Ass	et 23 Solar Device 23	ACTIVE	Parent Asset 20	01-Jul-19	##########	26,420.00	12	0.39	25-Jul-17	13-Jul-20	



21 au.gov.vic Actual Asset 18 Solar Device 18

22 au.gov.vic Actual Asset 19 Solar Device 19

23 au.gov.vic Actual Asset 20 Solar Device 20

24 au.gov.vic Actual Asset 21 Solar Device 21

25 au.gov.vic Actual Asset 22 Solar Device 22

26 au.gov.vic Actual Asset 23 Solar Device 23

ACTIVE

ACTIVE

ACTIVE

ACTIVE

ACTIVE

ACTIVE

Parent Asset 15

Parent Asset 16

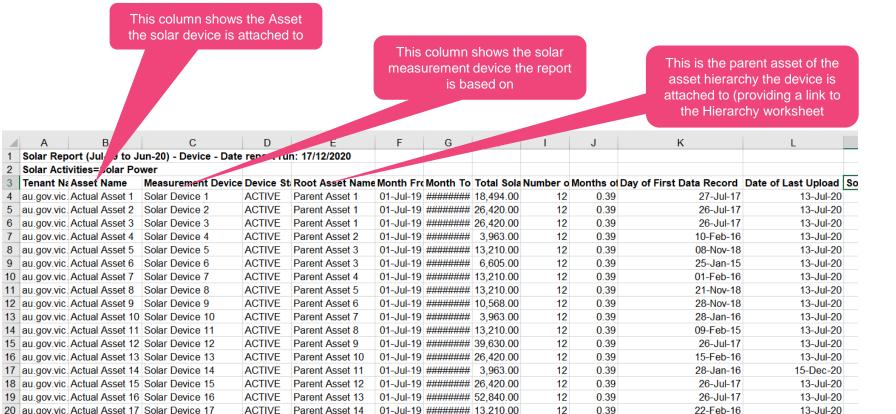
Parent Asset 17

Parent Asset 18

Parent Asset 19

Parent Asset 20

Solar Report – Device worksheet



01-Jul-19 ####### 9,247.00

01-Jul-19 ####### 10.568.00

01-Jul-19 ####### 26.420.00

01-Jul-19 ####### 19,815.00

01-Jul-19 ####### 10.568.00

01-Jul-19 ####### 26,420.00

12

12

12

12

12

12

0.39

0.39

0.39

0.39

0.39

0.39



13-Jul-20

13-Jul-20

13-Jul-20

13-Jul-20

13-Jul-20

13-Jul-20

03-Mar-16

28-Nov-18

15-Feb-16

02-Feb-16

23-Oct-18

25-Jul-17



Solar Report – Device worksheet

The total Solar kWh produced by the device

The number of solar data records in Edne Suite

The number of solar data records in Edne Suite converted to months (= days x 12 / 365)

This is the start date of the first solar record in Eden Suite

This is the date the last solar record was received/added to Eden Suite

4	Α	В	С	D	E		G	Н	ı	J			Jen c
1	Solar Rep	ort (Jul-19 to J	un-20) - Device - Date	report rui	n: 17/12/2020								
2	Solar Acti	vities=Solar Po	wer										
3	Tenant Na	Asset Name	Measurement Device	Device St	Root Asset Name	Month Fro	Month To	Total Sola	Number o	Months of	Day of First Data Record	Date of Last Upload	So
4	au.gov.vic.	Actual Asset 1	Solar Device 1	ACTIVE	Parent Asset 1	01-Jul-19	#######################################	18,494.00	12	0.39	27-Jul-17	13-Jul-20	
5	au.gov.vic.	Actual Asset 2	Solar Device 2	ACTIVE	Parent Asset 1	01-Jul-19	#######################################	26,420.00	12	0.39	26-Jul-17	13-Jul-20	
6	au.gov.vic.	Actual Asset 3	Solar Device 3	ACTIVE	Parent Asset 1	01-Jul-19	#######################################	26,420.00	12	0.39	26-Jul-17	13-Jul-20	
7	au.gov.vic.	Actual Asset 4	Solar Device 4	ACTIVE	Parent Asset 2	01-Jul-19	#######################################	3,963.00	12	0.39	10-Feb-16	13-Jul-20	
8	au.gov.vic.	Actual Asset 5	Solar Device 5	ACTIVE	Parent Asset 3	01-Jul-19	#######################################	13,210.00	12	0.39	08-Nov-18	13-Jul-20	
9	au.gov.vic.	Actual Asset 6	Solar Device 6	ACTIVE	Parent Asset 3	01-Jul-19	#######################################	6,605.00	12	0.39	25-Jan-15	13-Jul-20	
10	au.gov.vic.	Actual Asset 7	Solar Device 7	ACTIVE	Parent Asset 4	01-Jul-19	#######################################	13,210.00	12	0.39	01-Feb-16	13-Jul-20	
11	au.gov.vic.	Actual Asset 8	Solar Device 8	ACTIVE	Parent Asset 5	01-Jul-19	#######################################	13,210.00	12	0.39	21-Nov-18	13-Jul-20	
12	au.gov.vic.	Actual Asset 9	Solar Device 9	ACTIVE	Parent Asset 6	01-Jul-19	#######################################	10,568.00	12	0.39	28-Nov-18	13-Jul-20	
13	au.gov.vic.	Actual Asset 10	Solar Device 10	ACTIVE	Parent Asset 7	01-Jul-19	#######################################	3,963.00	12	0.39	28-Jan-16	13-Jul-20	
14	au.gov.vic.	Actual Asset 11	Solar Device 11	ACTIVE	Parent Asset 8	01-Jul-19	#######################################	13,210.00	12	0.39	09-Feb-15	13-Jul-20	
15	au.gov.vic.	Actual Asset 12	Solar Device 12	ACTIVE	Parent Asset 9	01-Jul-19	#######################################	39,630.00	12	0.39	26-Jul-17	13-Jul-20	
16	au.gov.vic.	Actual Asset 13	Solar Device 13	ACTIVE	Parent Asset 10	01-Jul-19	#######################################	26,420.00	12	0.39	15-Feb-16	13-Jul-20	
17	au.gov.vic.	Actual Asset 14	Solar Device 14	ACTIVE	Parent Asset 11	01-Jul-19	#######################################	3,963.00	12	0.39	28-Jan-16	15-Dec-20	
18	au.gov.vic.	Actual Asset 15	Solar Device 15	ACTIVE	Parent Asset 12	01-Jul-19	#######################################	26,420.00	12	0.39	26-Jul-17	13-Jul-20	
19	au.gov.vic.	Actual Asset 16	Solar Device 16	ACTIVE	Parent Asset 13	01-Jul-19	#######################################	52,840.00	12	0.39	26-Jul-17	13-Jul-20	
20	au.gov.vic.	Actual Asset 17	Solar Device 17	ACTIVE	Parent Asset 14	01-Jul-19	#######################################	13,210.00	12	0.39	22-Feb-16	13-Jul-20	
21	au.gov.vic.	Actual Asset 18	Solar Device 18	ACTIVE	Parent Asset 15	01-Jul-19	#######################################	9,247.00	12	0.39	03-Mar-16	13-Jul-20	
22	au.gov.vic.	Actual Asset 19	Solar Device 19	ACTIVE	Parent Asset 16	01-Jul-19	#######################################	10,568.00	12	0.39	28-Nov-18	13-Jul-20	
23	au.gov.vic.	Actual Asset 20	Solar Device 20	ACTIVE	Parent Asset 17	01-Jul-19	#######################################	26,420.00	12	0.39	15-Feb-16	13-Jul-20	
24	au.gov.vic.	Actual Asset 21	Solar Device 21	ACTIVE	Parent Asset 18	01-Jul-19	#######################################	19,815.00	12	0.39	02-Feb-16	13-Jul-20	
25	au.gov.vic.	Actual Asset 22	Solar Device 22	ACTIVE	Parent Asset 19	01-Jul-19	#######################################	10,568.00	12	0.39	23-Oct-18	13-Jul-20	
26	au.gov.vic.	Actual Asset 23	Solar Device 23	ACTIVE	Parent Asset 20	01-Jul-19	#######################################	26,420.00	12	0.39	25-Jul-17	13-Jul-20	





Solar Report – Device worksheet

The kWp value stored on the measurement device (should represent the total kW of solar panels installed)

The kWh per kWp per annum value stored on the device (should represent the expected per annum performance per kWp based on the location)

An estimate of how much solar the system should produce based on the Solar kWp and kWh per kWp per annum values AND the number of solar records in Eden suite for the month range (= kWp x kWhPerkWpPerAnnum x no.records/365

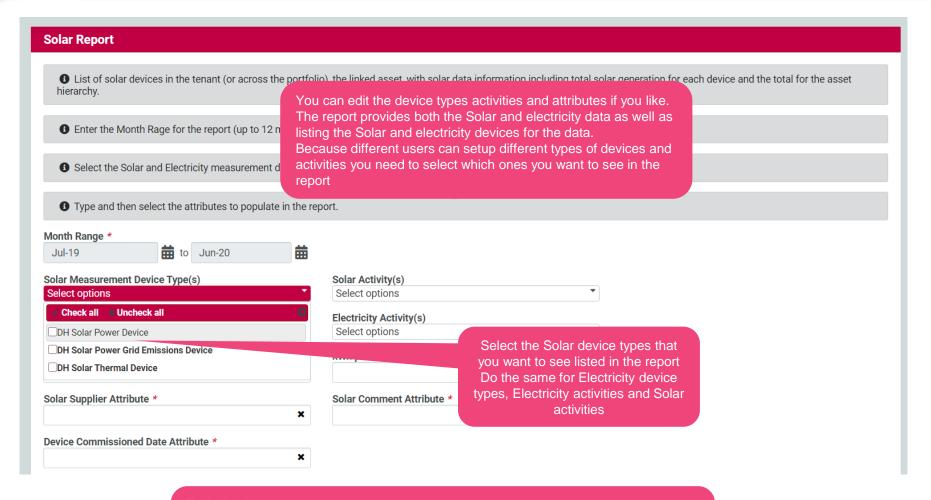
i	Н		J	K		M	1	0		Q	R	S		U
)20														
h To	Total Sola	Number o	Months of	Day of First Dat	Date of Last S	Solar kWp k	Wh per kWp	Estimated kWh	% of Estimated k	Solar Supplie	r Solar Comments	Solar Cor	nmissioned	Date
####	18,494.00	12	0.39	27-Jul-17	13-Jul-20	14.00	1,184.60	545.24		Supplier 1	Solar is great	7/27/17		
#####	26,420.00	12	0.39	26-Jul-17	13-Jul-20	20.00	1,184.60	778.92	2.95	Supplier 2	Solar is great	7/26/17		
#####	26,420.00	12	0.39	26-Jul-17	13-Jul-20	20.00	1,381.50	908.38	3.44	Supplier 3	Solar is great	7/26/17		
///////	3,963.00	12	0.39	10-Feb-16	13-Jul-20	3.00	1,184.60	116.84	2.95	Supplier 4	Solar is great	2/10/16		
///////	13,210.00	12	0.39	08-Nov-18	13-Jul-20	10.00	1,381.50	454.19	3.44	Supplier 5	Solar is great	11/8/18		
///////	6,605.00	12	0.39	25-Jan-15	13-Jul-20	5.00	1,184.60	194.72	2.95	Supplier 6	Solar is great	1/25/16		
///////	13,210.00	12	0.39	01-Feb-16	13-Jul-20	10.00	1,381.50	19	3.44	Supplier 7	Solar is great	2/1/16		
 	13,210.00	12	0.39	21-Nov-18	13-Jul-20	10.00	1,381.50	454.19	3.44	Supplier 8	Solar is great	11/21/18		
#####	10,568.00	12	0.39	28-Nov-18	13-Jul-20	8.00	1,184.60	311.57	2.95	Supplier 9	Solar is great	11/28/18		
 	3,963.00	12	0.39	28-Jan-16	13-Jul-20	3.00	1,184	116.84	2.95	Supplier 10	Solar is great	1/28/16		
#####	13,210.00	12	0.39	09-Feb-15	13-Jul-20	10.00		454.19	3.44	Supplier 11	Solar is great	2/9/16		
///////	39,630.00	12	0.39	26-Jul-17	13-Jul-20	30.00	50	1,362.58	3.44	Supplier 12	Solar is great	7/26/17		
####	26,420.00	12	0.39	15-Feb-1				778.92	2.95	Supplier 13	Solar is great	2/15/16		
#####	3,963.00	12	0.39	28-Jan-1		e of how m		116.84	2.95	Supplier 14	Solar is great	1/28/16		
///////	26,420.00	12	0.39	26-Jul-1	is generat	ed compar	ed to how	908.38	3.44	Supplier 15	Solar is great	7/26/17		
///////	52,840.00	12	0.39	26-Jul-1	much vo	ou would e	xpect is	1,557.83	2.95	Supplier 16	Solar is great	7/26/17		
///////	13,210.00	12	0.39	22-Feb-1		generated		389.46	2	Supplier 17	Solar is great	2/2/16		
///////	9,247.00	12	0.39	03-Mar-1		Wh / estima		317.93	.44	Supplier 18	Solar great	/16		
#####	10,568.00	12	0.39	28-Nov-1	(= 50iai Ki	viii/ esiiiii	aleu Kvvii)	311.57	2.95	Supplier 19	Sola great	28/18		
///////	26,420.00	12	0.39	15-Feb-16	13-Jul-20	20.00	1,381.50	908.38	3.44	Supplier 20	S great	5/16		
 	19,815.00	12	0.39	02-Feb-16	13-Jul-20	15.00	1	1	5	Supplier 21	great	2/16		
 	10,568.00	12	0.39	23-Oct-18	13-Jul-20	8.00	Sup	oplier saved on t	he device 4	Supplier 22	s great	/23/18		
///////	26,420.00	12	0.39	25-Jul-17	13-Jul-20	20.00	1,184.60	//8.92	2.95	Supplier 23	s grea	25/17		
	#########	326	10.72	23-Jul-19	14-Dec-20	700.00	1,184.60	740,618.41		nt saved on		23/19		,

Commissioned date saved on the device





Change device and activity selection

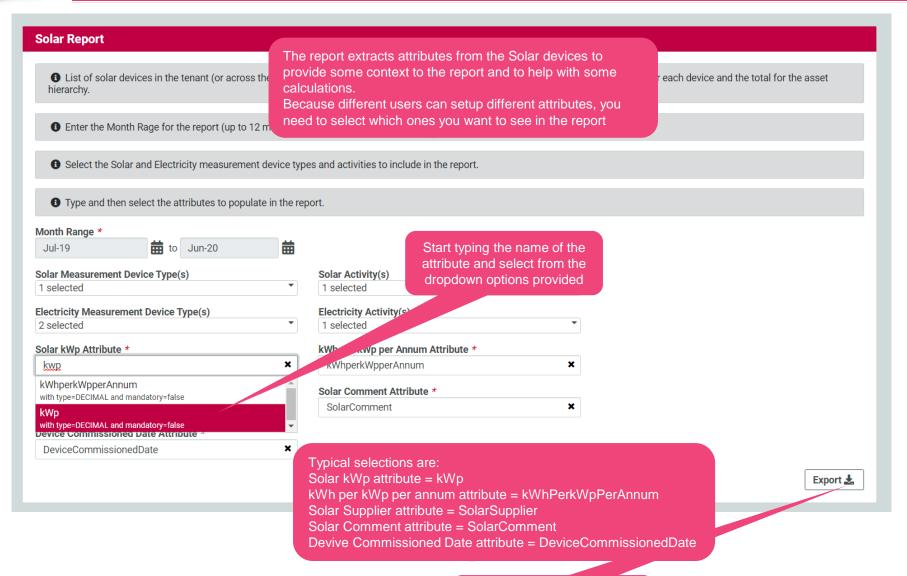


Typical selections are: Solar Measurement Device Type(s) = DH Solar Power device Solar Activity(s) = Solar Power Electricity Measurement Device Type(s) = DH Electricity device Electricity Activity(s) = Electricity





Change attribute selection



Once all fields are entered click "Export"

